LINEAR KUGLEBØSNINGER HUSE AKSLER





Tlf. 44 843 388 - dkc@dkc-as.dk

Product overview Linear bearings and linear bearing and housing units

KH, KH ... - PP

Compact range Linear ball bearings With and without seals

Features, see page 56



Closed units Bearings in single or tandem arrangement

KGHK..-B-PP-AS

KTHK ... - B-PP-AS



KNO ... - B, KNO ... - B - PP

Closed unit

KGHA..-PP



KN..-B, KN..-B-PP

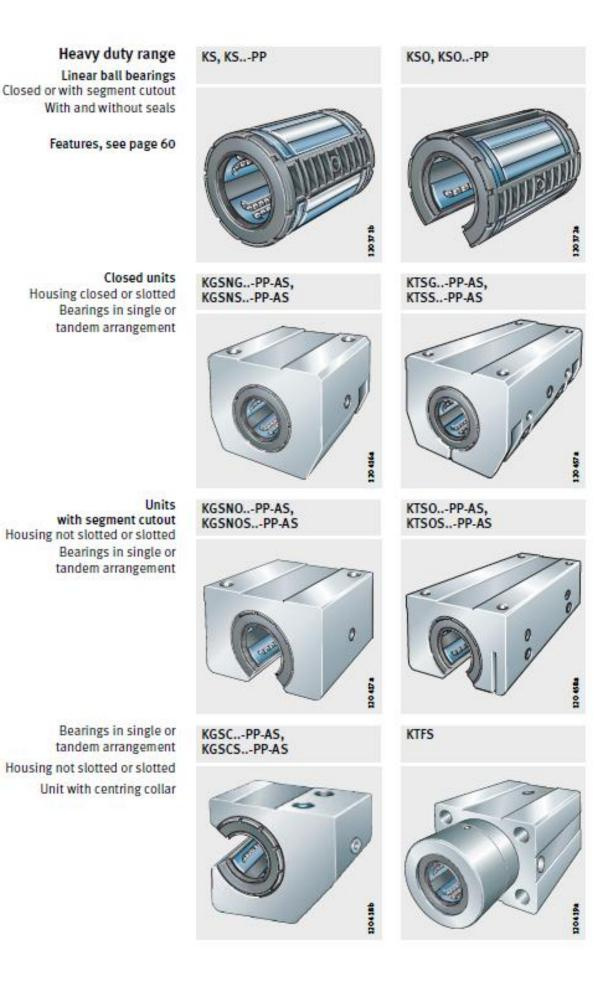
the second second


Light range Linear ball bearings Closed or with segment cutout With and without seals

Features, see page 58

2

8

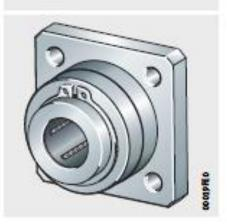




Closed unit Housing with flange

KFB..-B-PP-AS

PAB ... - PP-AS



Plain bearing range

Linear plain bearings Closed or with segment cutout Sealed

Features, see page 64

PABO ... PP-AS

PAGBAO ... PP-AS




Linear plain bearing and housing units Closed or with segment cutout

PAGBA ... - PP-AS



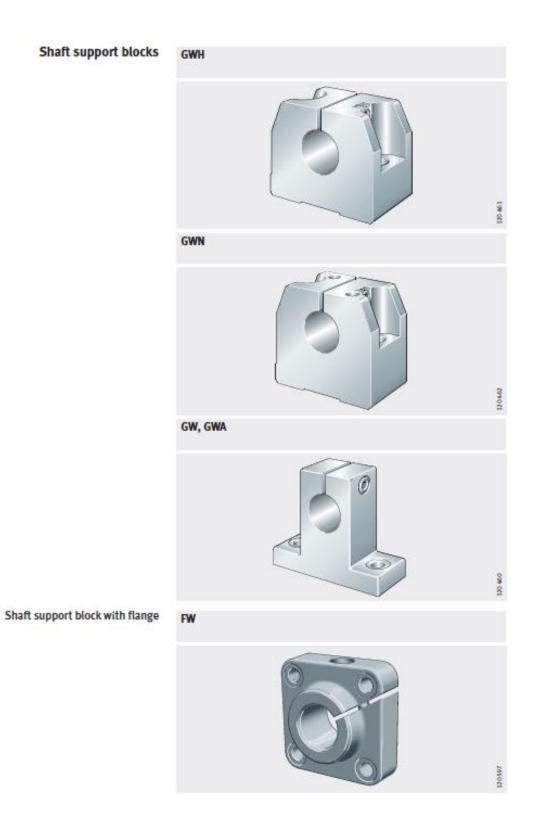
and the second sec



Product overview Shaft and support rail units



Product overview Shaft support blocks



Operating Temperature:

Bearings and housings can be used at operating temperatures from -30 °C to +80 °C.

Dynamic values for linear bearings

Acceleration, speed Linear bearing series KH KN-B KB KS PAB Acceleration in m/s2 50 50 50 100 50 Speed in m/s 2 >5 >5 >5 >3

Suffix Description Design

PP Lip seals on both sides StandardAS Bearing and unit with relubrication facility Standard

Steels, hardness, surface,

tolerances, lengths

Shafts made from Cf53 are induction hardened and ground; the surface hardness is 670 HV + 170 HV (59 HRC + 6 HRC). Hollow shafts are only available made from quenched and tempered

Shafts made from

corrosion-resistant steel

to ISO 683-17 and EN 10 880

As an alternative to quenched and tempered steel, solid shafts are also available in corrosion-resistant steels, for example X46Cr13 (material number 1.4034), or X90CrMoV18 (material number 1.4112).

The surface hardness is 550 HV + 70 HV (54 HRC + 4 HRC).

These steels are particularly suitable for use in the foodstuffs industry, medical equipment and semiconductor technology. The suffix is X46 or X90.

Attention! Due to the hardness curve, the corrosion resistance of shafts made from the materials X46Cr13 and X90CrMoV18 is restricted at the end faces. This also applies to any soft-annealed areas.

Hardness, surface,

tolerances, lengths

A uniform hardening depth will ensure a smooth transition from the hardened surface layer to the tough, normally annealed core, which can support bending stresses.

The standard surface is Ra0,3.

Solid shafts have the normal tolerance h6, while hollow shafts have h7.

High precision shafts are available in single piece lengths up to 6 000 mm. Longer shafts are available by agreement and are assembled (with mortice and tenon joints).

Available materials, coatings, tolerances Solid and hollow shafts

Shaft diam-	Solid shafts							Hollow shafts
eter	Material							
	Quenched and tempered steel					X46Cr13	X90CrMoV18	Quenched and tem- pered steel
	Tolerance ⁵⁾			CR ¹⁾	RRF ²⁾ KD ³⁾ KDC ⁴⁾			Toterance
mm	h6	j5	f7	h7	h7 👘	h6	h6	h7
4	٠	-	-	-		٠	٠	-
5	٠	-	-	-		-	-	-
6	٠	-	-	•		•	٠	-
8	٠	-	-	•		•	٠	-
10	٠	-	-	•		•	٠	-
12	•	-	-	•		•	٠	-
14	٠	-	-	•		•	٠	-
15	٠	-	•	•		•	•	-
16	٠	٠	•	•		•	٠	-
18	٠	-	•	•		•	•	-
20	٠	٠	•	•		•	•	•
24	٠	-	-	-		•	•	-
25	٠	٠	٠	•		•	٠	•
30	•	٠	•	•		•	•	٠
32	٠	٠	٠	-		•	٠	-
40	٠	٠	-	•		•	٠	٠
50	٠	٠	-	•		•	•	٠
60	٠	-	-	•		٠	٠	٠
80	٠	-	-	٠		•	•	•

Available by agreement.
Available design.

KH Linear ball bearing, compact range KGHA.-PP Linear ball bearing and housing unit, compact range, closed, sealed KGHK..-B-PP-AS Linear ball bearing and housing unit, compact range, closed, sealed, relubrication facility...... KGHW..-PP Linear ball bearing and housing unit, compact range, sheet steel housing, with Corrotect® coating, sealed......KGHWT..-PP Linear ball bearing and housing unit, compact range, closed, bearings in tandem arrangement, sealed, relubrication facility..... KN..-B Linear ball bearing, light range, closed, self-aligning KNO..-B Linear ball bearing, light range, segment cutout, self-aligning...... KGN..-C-PP-AS Linear ball bearing and housing unit, light range, closed, sealed, relubrication facility..... KGNC..-C-PP-AS Linear ball bearing and housing unit, light range, segment cutout, sealed, relubrication facility..... KGNCS.-C-PP-AS Linear ball bearing and housing unit, light range, slotted housing, segment cutout sealed, relubrication facility...... KGNO..-C-PP-AS Linear ball bearing and housing unit, light range, segment cutout, sealed, relubrication facility..... KGNOS.-C-PP-AS Linear ball bearing and housing unit, light range, slotted housing, segment cutout, sealed, relubrication facility..... KGNS..-C-PP-AS Linear ball bearing and housing unit, light range, closed, slotted housing, sealed, relubrication facility...... KTFN..-C-PP-AS Linear ball bearing and housing unit, light range, closed, bearings in tandem arrangement, with centring flange, sealed, relubrication facility KTN..-C-PP-AS Linear ball bearing and housing unit, light range, closed, bearings in tandem arrangement, sealed, relubrication facility...... KTNO..-C-PP-AS Linear ball bearing and housing unit, light range, bearings in tandem arrangement, segment cutout, sealed, relubrication facility...... KTNOS..-C-PP-AS Linear ball bearing and housing unit, light range, bearings in tandem arrangement, segment cutout, slotted housing, sealed, relubrication facility.... KTNS ..- C-PP-AS Linear ball bearing and housing unit, light range, closed, bearings in tandem arrangement, slotted housing, sealed, relubrication facility...... KS Linear ball bearing, heavy duty range, closed, self-aligning KSO Linear ball bearing, heavy duty range, segment cutout, self-aligning KGSC ..- PP-AS Linear ball bearing and housing unit, heavy duty range, segment cutout, sealed, relubrication facility KGSCS..-PP-AS Linear ball bearing and housing unit, heavy duty range segment cutout, slotted housing, sealed, relubrication facility . KGSNG ..- PP-AS Linear ball bearing and housing unit, heavy duty range closed, sealed, relubrication facility KGSNO..-PP-AS Linear ball bearing and housing unit, heavy duty range segment cutout, sealed, relubrication facility KGSNOS..-PP-AS Linear ball bearing and housing unit, heavy duty range. segment cutout, slotted housing,

sealed, relubrication facility KGSNS..-PP-AS Linear ball bearing and housing unit, heavy duty range,

slotted housing, sealed, relubrication facility KTFS Linear ball bearing and housing unit, heavy duty range, closed, bearings in tandem arrangement, with centring flange, sealed, relubrication facility KTSG ..- PP-AS Linear ball bearing and housing unit, heavy duty range, closed, bearings in tandem arrangement, KTSO..-PP-AS Linear ball bearing and housing unit, heavy duty range, bearings in tandem arrangement, segment cutout, KTSOS..-PP-AS Linear ball bearing and housing unit, heavy duty range bearings in tandem arrangement, segment cutout, slotted housing, sealed, relubrication facility KTSS..-PP-AS Linear ball bearing and housing unit, heavy duty range, closed, bearings in tandem arrangement, slotted housing, sealed, relubrication facility KB Linear ball bearing, machined range, closed..... KBO Linear ball bearing, machined range, closed, segment cutout KBS Linear ball bearing, machined range, slotted KFB..-PP-AS Linear ball bearing and housing unit, machined range, closed, with flange, sealed, relubrication facility....... KGB..-PP-AS Linear ball bearing and housing unit, machined range, KGBA.-PP-AS Linear ball bearing and housing unit, machined range, KGBA.-PP-AS Linear ball bearing and housing unit, machined range, closed, sealed, relubrication facility..... KGBAO ..- PP-AS Linear ball bearing and housing unit, machined range, segment cutout, sealed, relubrication facility....... KGBAS..-PP-AS Linear ball bearing and housing unit, machined range, slotted housing, sealed, relubrication facility..... KGBO.-PP-AS Linear ball bearing and housing unit, machined range, segment cutout, sealed, relubrication facility...... KGBS..-PP-AS Linear ball bearing and housing unit, machined range, slotted housing, sealed, relubrication facility ... KTB..-PP-AS Linear ball bearing and housing unit, machined range, closed, bearings in tandem arrangement, KTBO.-PP-AS Linear ball bearing and housing unit, machined range, segment cutout, bearings in tandem arrangement, sealed, relubrication facility..... PAB..-PP-AS Linear plain bearing, Permaglide® plain bearing range, segment cutout, sealed, relubrication facility PAGBA..-PP-AS Linear plain bearing unit, Permaglide® plain bearing range closed, sealed, relubrication facility PAGBAO..-PP-AS Linear plain bearing unit, Permaglide® plain bearing range, segment cutout, sealed, relubrication facility W Solid shafts WH Hollow shafts TSMW Shaft and support rail unit, support rail with high bending rigidity TSNW Shaft and support rail unit for fixing from above TSNW.-G4 Shaft and support rail unit for fixing from above TSNW..-G5 Shaft and support rail unit for fixing from above TSSW Shaft and support rail unit for fixing from side TSUW Shaft and support rail unit for fixing from below TSWW Shaft and support rail unit for fixing from above TSWWA Shaft and support rail unit for fixing from above FW Shaft support block with flange GW Shaft support block GWA Shaft support block GWH Shaft support block

GWN Shaft support block



A/S Dansk Kugleleje Center / DKC * Mileparken 29 * DK-2730 Herlev www.danskkuglelejecenter.dk * dkc@dkc-as.dk * invoice@dkc-as.dk CVR(VAT): DK1175914 Telefon: (+45) 4484 3388